

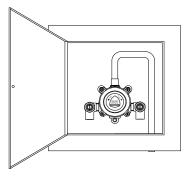
THERMOSTATIC MIXING VALVES

ECO-MIX TM

TA-LF-F



TA-254-LF



Valve assembly is certified to meet Low-Lead requirements of wetted surface area containing less than 0.25% lead by weight. All other fittings and components, the sum total of which comprise the wetted surface of this product contains less than one quarter of one percent of lead by weight.



SUFFIX VIEW

Engineer's Approval	Job #
	Arch/Eng.
	Contractor

Note: Leonard Valve Company reserves the right of product, or design modifications without notice or obligation.

© 2024 Leonard Valve Company Printed in USA

MODEL TA-LF

TA-LF-F TM-554-TA-LF TA-254-LF TA-254T-LF

TA-LF-F, ½" angle checkstops, threaded connections

- Thermostatic mixing valve for critical line control/process applications
- DURA-trol[®] solid bimetal thermostat directly linked to valve porting to control the intake of hot and cold water and compensate for supply temperature or pressure fluctuations. DURA-trol[®] is highly responsive and cannot be damaged by extremes in temperature.
- .5 GPM (1.9 1/m) minimum flow capacity
- Integral combination checkstops
- Internal parts of lead free bronze, lead free brass, and stainless steel
- Temperature selector handle with scale: COLD-HOT
- Maximum operating pressure 125 PSI (860 KPA)
- Adjustable high temperature limit stop set for 110° F (43° C)

TM-554-TA-LF, ½"

- Thermostatic Water Mixing Valve
- Inlet Checkstops
- Outlet piping with ball valve and dial thermometer

TA-254-LF-STSTL CABINET ASSEMBLY, ½"

- Thermostatic Water Mixing Valve
- Bottom inlet and outlet piping with threaded connections
- Stainless steel recessed cabinet, #4 finish, with door, left-hand hinge, flange, and cylinder lock
- Factory assembled and tested

TA-254T-LF-STSTL CABINET ASSEMBLY, ½"

• As above with top outlet

OP'	TI <i>C</i>	NC
-----	-------------	----

01 1101 (80
SUFFIX DT - With dial thermometer, shipped loose, TA-LF-F only
(for cabinet assemblies choose "37C" option below)
SUFFIX WS - Wall support (TA-LF-F only, all others WS is
standard)
SUFFIX BWE REC - Steel cabinet, baked white enamel recessed
SUFFIX STSTL REC - Stainless steel recessed cabinet
SUFFIX BWE EXP - Exposed baked white enamel cabinet
SUFFIX STSTL EXP - Exposed cabinet, stainless steel
SUFFIX NI- Nickel plated
SUFFIX 37C - With dial thermometer, only for cabinet assemblies,
(for TA-LF-F choose "DT" option above)
SUFFIX TOP - Top inlets (TA-254-LF-T only)
SUFFIX VIEW - Viewport for thermometer in door



WARNING: This product can expose you to chemicals including lead, which is known to the State of California to cause cancer. For more information, go to www.P65Warnings.Ca.gov

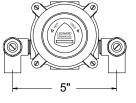
1360 Elmwood Avenue, Cranston, RI 02910 USA Phone: 401.461.1200 Fax: 401.941.5310

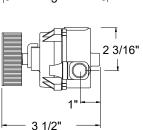
Email: info@leonardvalve.com

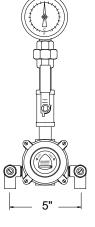
Web Site: http://www.leonardvalve.com

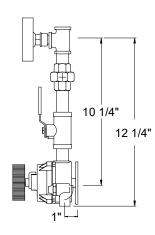
TA-LF-F

TM-554-TA-LF





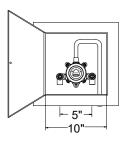


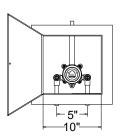


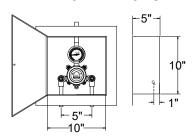
TA-254-LF

TA-254T-LF

TA-254T-LF-37C

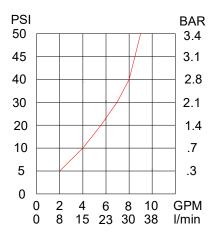






FLOW CAPACITIES

	IN	OUT	MINIMUM FLOW (GPM)	PRESSURE DROP							
MODEL				5	10	20	30	40	45	50	PSI
			L\MIN	.3	.7	1.4	2.1	2.8	3.1	3.4	BAR
TA-LF	1/2"	1/2"	0.5	2.0	4	5.5	7	8	8.5	9.0	GPM
			1.9	7.6	15	21	26	30	32	34	L\MIN



CAUTION! All thermostatic water mixing valves have limitations. They will NOT provide the desired accuracy outside of their flow capacity range. Consult the Flow Capacity Chart and DO NOT OVERSIZE. Minimum flow must be no less than as indicated.

*NOTE: A limit stop, set for 110°F (43°C), is simply a mechanical setting to prevent excessive handle rotation. If incoming water is hotter than 135°F (57°C), the temperature of the factory test, the valve when turned to full HOT may deliver water in excess of 110°F and the limit stop MUST BE RESET BY THE INSTALLER



1360 Elmwood Avenue, Cranston, RI 02910 USA Phone: 401.461,1200 Fax: 401.941.5310

Email: info@leonardvalve.com
Web Site: http://www.leonardvalve.com