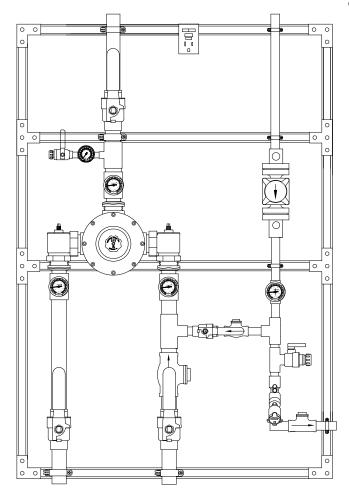
# COMPLETE WATER TEMPERATURE CONTROL STATION





**WARNING:** This product can expose you to chemicals including lead, which is known to the State of California to cause cancer. For more information, go to www.P65Warnings.Ca.gov

<b>Engineer's Approval</b>	Job #
	Arch/Eng.
	Contractor

Note: The models shown represent Leonard Products which are believed to be equivalent in type and function to items specified. Leonard Valve Company is not responsible for errors or omissions due to differences in interpretations of information provided.

# \* LEAD FREE MEGATRON® MODEL XL200-SW-LF

- 2" HOT & COLD INLETS
- 2" MIXED OUTLET
- 1-1/4" RETURN PIPING
- 5 to 208 GPM (19 to 787 l/min)

See page 2 for Specification detail

See page 3 for Drawing detail

See page 4 for Flow capacity chart

See page 5 for Options

ASSE 1017 Certified



cUPC Certified

Valve assembly is certified to meet Low-Lead requirements of wetted surface area containing less than 0.25% lead by weight. All other fittings and components, the sum total of which comprise the wetted surface of this product contains less than one quarter of one percent of lead by weight.

Product is non-cancellable and non-returnable from date from order with factory. Signed submittal required with purchase order.



1360 Elmwood Avenue, Cranston, RI 02910 USA Phone: 401.461.1200 Fax: 401.941.5310

Email: info@leonardvalve.com

Web Site: http://www.leonardvalve.com

### **MEGATRON® MODEL XL200-SW-LF**

LEONARD MEGATRON® MODEL XL200 LF Complete Water Temperature Control Station (5-208 GPM, 19 to 787 l/min) to include:

- 2" bottom inlet connections (copper tube)
- 2" top outlet connection (copper tube)
- 1-1/4" return line size with piping method #W
- Copper encapsulated thermostatic assembly with Teflon coated shuttle
- Locking temperature regulating handle set for 120°F (49°C)
- Temperature adjustment range, 95-135°F (35-57°C) \*\*
- Full port ball valve, pressure gauge on mixed water outlet piping of mixing valve.
- Dial thermometer (0 to 140°F, -10 to 60°C) and pressure gauge on mixed water outlet of the system.
- Outlet Test Connection with ball valve and 3/4" hose connection with cap
- Full port ball valve mounted downstream of test connection on mixed water outlet of the system
- Inlet piping manifold with full port ball valves and dial thermometers (20 to 240°F, -7 to 116°C on hot supply, 0 to 140°F, -10 to 60°C on cold supply) on hot and cold supply inlets
- Return piping, 1-1/4", Taco 0034E PLUS circulator, dial thermometer (0 to 140°F, -10 to 60°C), ARV valve to balance system, and check valve
- GFCI\* switch. The GFCI switch will be used to turn the circulator on or off for setup. \*Ground Fault Interrupter
- Bypass piping, 1-1/4", with check valve and isolation ball valve to cold inlet of mixing valve
- Maximum operating pressure: 125 PSIG (860KPA)
- System mounted on strut, galvanized. Strut shall be assembled with three hole flat angle plate on corners, four hole tee plates or two hole flat plate connectors on all other support pieces using 3/8" grip lock nuts and 3/8"x 1" hex head cap screws, washers and lock washers.
- Factory pre-assembled and tested as a complete system
- All electrical connections to be completed by Electrical Contractor
- Taco 0034E PLUS standard pump included and installed

High-performance, variable speed, wet-rotor circulator with high-efficiency ECM permanent magnet technology, Simple 3-button control

An intuitive digital user interface lets you choose between a variety of operating modes; activeADAPT<sup>TM</sup>, five Constant Pressure curves, five Proportional Pressure curves, Min/Max fixed speed or speed control through 0-10V DC or PWM external input

Digital LED screen displays; Watts, GPM, Head, RPM and diagnostic error codes Maximums of 34 feet of head and 50 GPM

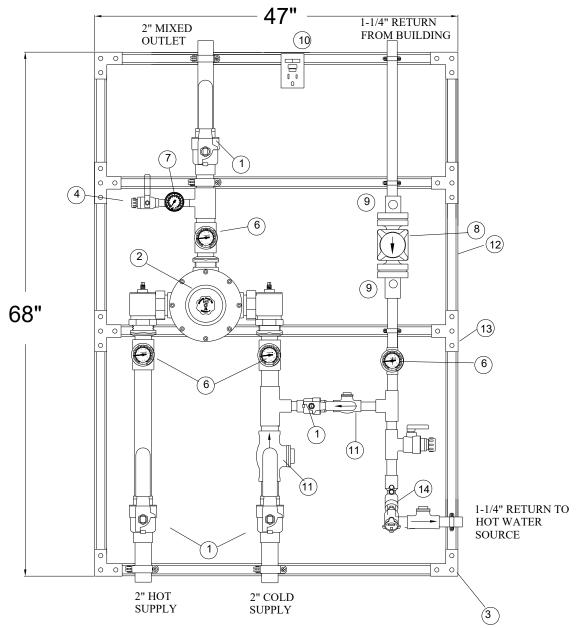
#### EXTENDED THERMOSTAT WARRANTY

Call the factory at 1-800-222-1208 for details on Leonard's exclusive Extended Limited Warranty for High Low System Thermostats. Note! Specifications are subject to change without notice.!!!!

\*\*NOTE: For temperatures outside of this valve's stated range, please see our line of bi-metal valves.



## **MEGATRON® MODEL XL200-SW-LF**



Dimensions may vary with the addition of options see page #5

#### **LEGEND**

1.	Full port ball valve	6. Dial thermometer	11. Flapper check
2.	Mixing valve	7. Pressure gauge	12. Galvanized Strut
3.	Corner Bracket	8. Circulator-As specified by	13. Tee bracket
4.	Test connection	Engineer	
5.	Balancing Valve	9. Pump shut-offs	
	-	10. Circulator power switch	

# MEGATRON® MODEL XL200-SW-LF (5 TO 208 GPM) Flow Capacity

PRESSURE DROP											
MIN <sup>+</sup> FLOW	5	10	15	20	25	30	35	40	45	50	PSI
	0.3	0.7	1	1.4	1.7	2.1	2.4	2.8	3.1	3.4	BAR
5	69	96	117	135	148	163	174	188	198	208	GPM
18.9	216	363	443	511	560	617	659	712	750	787	I/min

**+NOTE:** The valve will maintain temperature with 0.5GPM flow from the domestic hot water loop when properly installed near the hot water source with a continuously operating recirculation pump.

NOTE: Flowrates will vary depending on existing field conditions. Leonard Valve Company always recommends using CASPAK® sizing software for proper valve sizing and model number applications.

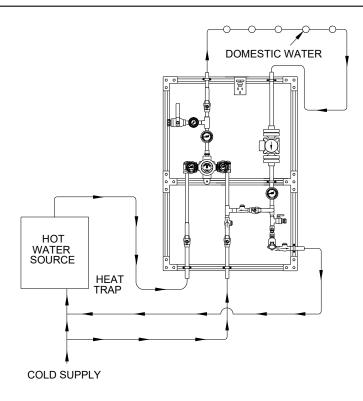
Note: The XL200 LF model must be selected based upon the following:

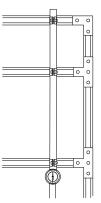
Maximum system demand for mixed water

System pressure drop\*

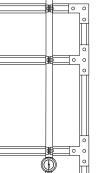
Designer's estimated minimum mixed water flow requirement

\*System pressure drop= the pressure available at the inlet of the mixing valve unit minus the pressure required to operate the farthest fixture, i, e,. Shower valves, in the building.

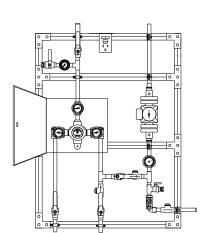




Megatron® furnished



LC without a circulator.

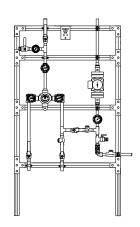


**CAB** Megatron® with cabinet around mixing valve

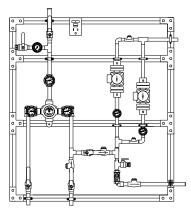
# **OPTIONS**



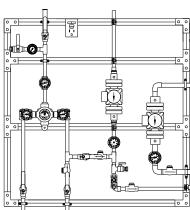
FM Megatron® with 3 legs, 3 ½" feet and 45 degree braces front and back for mounting to floor in center of room.



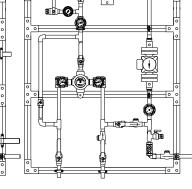
FS Megatron® legs with floor(shipped separate) support the unit without hangers.



2 PUMPS R Redundant recirculation pump



2 PUMPS H High temperature loop recirculation pump



**HBP** High temperature by-pass flush with locking ball valve

#### **OPTIONS** \*

#### **OPTIONS** (shown on next page) \*

#### **PIPING OPTIONS \***

LC Less circulator
FM Floor mount
FS Free standing
CAB Cabinet around mixing valve
2 PUMP R Redundant recirculator
nump

- 2 PUMP H High temperature loop recirculator pump
- HBP High temperature by-pass flush
- 265-1 Timer, Analog, 24 hour
- 265-3 Timer, Digital, 7 day
- **HOA** HOA switch
- **ARV** Automatic return valve (replaces circuit setter)

- **RP 1-1/2** 1-1/2" Return line size AL Audio Visual Alarm RP 2 2" Return line size
- **RDU** Remote Display Unit
- LMS-188-4P Monitoring System
- LMS-188-4P-BMS with BMS
- **DA** Digital Aquastat
- **DG** Digital Gauges
- User chosen pump (specify on next page)





WEB: http://www.leonardvalve.com















#### **OPTION AL:** Leonard Single Probe Digital Temperature Alarm

- Single Point Temperature Probe Range: -148°F to 212°F Resolution: 1°F
- User adjustable high / low set points, initial alarm delay period, audible & visual alarms
- Remote alarm contacts (SPDT) with adjustable relay delay period
- AL option replaces analog outlet dial thermometer with a single digital display

#### **OPTION RDU:** Leonard Remote Display Unit

- Activation by Primary Alarm's (pictured above) remote alarm contacts
- Alarm Delay Module with yellow, red, green LED indicators
- Recommended maximum distance from controller to RDU is 500'

#### **OPTION LMS-188-4P:** Leonard 4 Point Digital Monitoring with Alarm

- Four (4) Temperature Probes Range: -148°F to 212°F Resolution: 1°F
- User adjustable high / low set points, initial alarm delay period, audible & visual alarms
- Remote alarm contacts (SPDT) with adjustable relay delay period
- 10/100 Ethernet Connection, Web Server Interface for Setup & Commissioning
- Unit can send an E-mail of alarms / temperatures for up to 8 contacts daily
- LMS-188-4P option replaces analog dial thermometers with a single digital display for all 4 temperatures, incoming hot, incoming cold, outlet and return

# **OPTION LMS-188-4P-BMS:** Leonard 4 Point Digital Monitoring System with Alarm & Enhanced Protocol Communication Interface Module

#### **Primary Alarm Box includes:**

Same as above

#### **ProtoNode Accessory Box includes:**

- Interface Module to connect LMS-188-4P-BMS to Building Management System (-BMS) Network, Complete Protocol Package
- Supported protocols include BACnet MS/TP, BACnet IP, Modbus RTU, Modbus TCP/IP, SNMP, JC N2, available simply by selecting the proper DIP switches
- LMS-188-4P-BMS option replaces analog dial thermometers with a single digital display for all 4 temperatures, incoming hot, incoming cold, outlet and return

#### **OPTION DA:** Digital Aquastat

• Electronic digital aquastat with Nema 1 case and SPDT Relay Output

#### **OPTION DG:** Digital Gauges

• Replaces all analog gauges with digital gauges, inlet hot, inlet cold, outlet and return temperature

#### **OPTION USER CHOSEN PUMP**

Standard pump is TACO 0034E PLUS, if another manufacturer is preferred please specify, but note that ANY change from standard pump will result in a **PRICE INCREASE** 



1360 Elmwood Avenue, Cranston, RI 02910 USA Phone: 401.461.1200 Fax: 401.941.5310

Email: info@leonardvalve.com
Web Site: http://www.leonardvalve.com