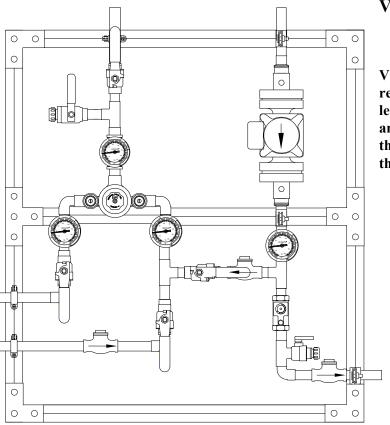
COMPLETE WATER TEMPERATURE CONTROL STATION

MEGATRON® MODEL M-XL32ALF

- 3/4" HOT & COLD INLETS
- ¾" MIXED OUTLET
- ¾" RETURN PIPING
- 1-32 GPM (3.8-121 l/min)



Valve is ASSE 1017 Certified



Valve assembly is certified to meet Low-Lead requirements of wetted surface area containing less than 0.25% lead by weight. All other fittings and components, the sum total of which comprise the wetted surface of this product contains less than one quarter of one percent of lead by weight.

See page 2 for Specification detail

See page 3 for Drawing detail

See page 4 for Flow capacity chart

See page 5 for Options



WARNING: This product can expose you to chemicals including lead, which is known to the State of California to cause cancer. For more information, go to www.P65Warnings.Ca.gov



1360 Elmwood Avenue, Cranston, RI 02910 USA Phone: 401.461.1200 Fax: 401.941.5310

Email: info@leonardvalve.com
Web Site: http://www.leonardvalve.com

 Engineer's Approval
 Job # ______

 Arch/Eng. _____
 Contractor ______

Note: The models shown represent Leonard Products which are believed to be equivalent in type and function to items specified. Leonard Valve Company is not responsible for errors or omissions due to differences in interpretations of information provided.

MEGATRON® MODEL M-XL32ALF

LEONARD MEGATRON® MODEL M-XL32A LF Complete Water Temperature Control Station (1 - 32 GPM, 3.8 to 121 l/min) to include:

- 3/4" bottom inlet connections (copper tube)
- 3/4" top outlet connection (copper tube)
- 3/4" return line size with piping method #W
- Copper encapsulated thermostatic assembly with stainless steel shuttle
- Locking temperature regulating handle set for 120°F (49°C)
- Full port ball valve, pressure gauge on mixed water outlet piping of mixing valve.
- Dial thermometer (range:0 to 140°F, -10 to 60°C) and pressure gauge on mixed water outlet of the system
- Outlet Test Connection with ball valve and 3/4" hose connection with cap
- Full port ball valve mounted downstream of test connection on mixed water outlet of the system
- Inlet piping manifold with full port ball valves and dial thermometers (20 to 240°F, -7 to 116°C on hot supply, 0 to 140°F, -10 to 60°C on cold supply) on hot and cold supply inlets
- Temperature adjustment range, 90-140°F (32-60°C) **
- Return piping, ³/₄", Taco 0034E PLUS circulator, dial thermometer (0 to 140°F, -10 to 60°C), balancing valve to balance system, and check valve
- Bypass piping, ³/₄", with check valve and isolation ball valve to cold inlet of mixing valve
- Maximum operating pressure: 125 PSIG (860KPA)
- System mounted on strut, galvanized. Strut shall be assembled with three hole flat angle plate on corners, four hole tee plates or two hole flat plate connectors on all other support pieces using 3/8" grip lock nuts and 3/8"x 1" hex head cap screws, washers and lock washers.
- Factory pre-assembled and tested as a complete system
- All electrical connections to be completed by Electrical Contractor
- Taco 0034E PLUS standard pump included and installed

High-performance, variable speed, wet-rotor circulator with high-efficiency ECM permanent magnet technology, Simple 3-button control

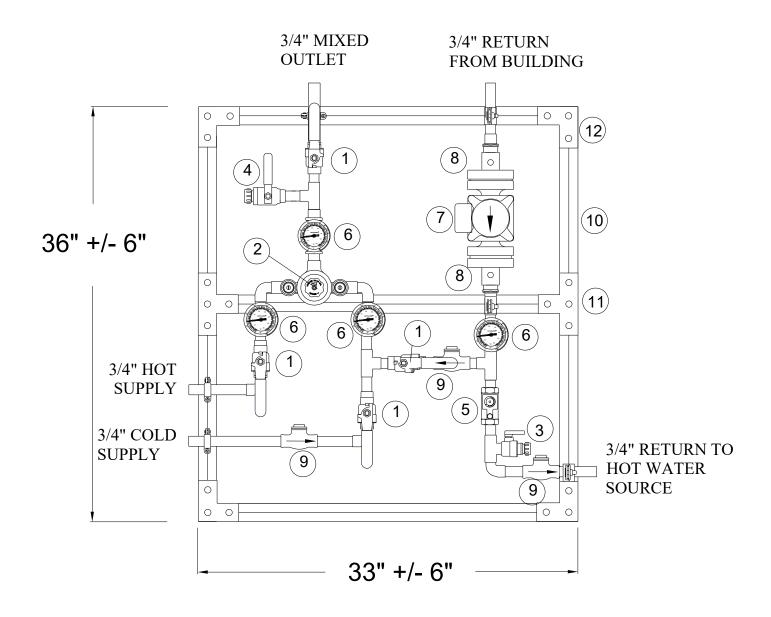
An intuitive digital user interface lets you choose between a variety of operating modes; activeADAPTTM, five Constant Pressure curves, five Proportional Pressure curves, Min/Max fixed speed or speed control through 0-10V DC or PWM external input

Digital LED screen displays; Watts, GPM, Head, RPM and diagnostic error codes Maximums of 34 feet of head and 50 GPM



****NOTE:** For temperatures outside of this valve's stated range, please see our line of bi-metal valves.

MEGATRON® MODEL M-XL32ALF



Dimensions may vary with the addition of options see page #5

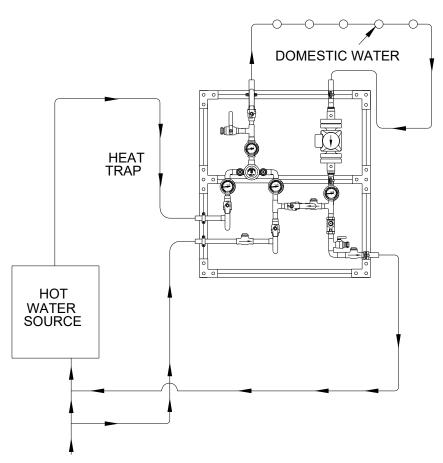
LEGEND

 Full port ball valve Mixing valve Tee Drain Test connection Balancing Valve 	 6. Dial thermometer 7. Circulator-As specified by Engineer 8. Pump shut-offs 	9. Flapper check10. Galvanized Strut11. Tee bracket12. Corner Bracket
-------------------------------------------------------------------------------------------------------------------------------------	--------------------------------------------------------------------------------------------------------------------	--------------------------------------------------------------------------------------------------------------------

MEGATRON® MODEL M-XL32ALF (1 TO 32 GPM) Flow Capacity

SYSTEM PRESSURE DROP											
MIN+	5	10	15	20	25	30	35	40	45	50	PSI
FLOW	0.3	0.7	1	1.4	1.7	2.1	2.4	2.8	3.1	3.4	BAR
1	11	16	20	22	24	26	28	30	32	33	GPM
3.8	42	61	76	83	91	98	106	114	121	125	I/min

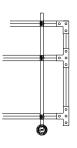
NOTE: Flowrates will vary depending on existing field conditions. Leonard Valve Company always recommends using CASPAK® sizing software for proper valve sizing and model number applications.



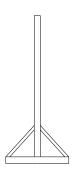
COLD SUPPLY EXTENDED THERMOSTAT WARRANTY

Call the factory at 1-800-222-1208 for details on Leonard's exclusive Extended Limited Warranty for High Low System Thermostats. Note! Specifications are subject to change without notice.!!!!

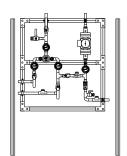
OPTIONS



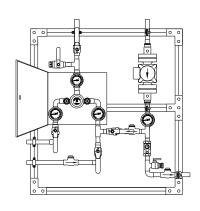
LC Megatron® furnished without a circulator.



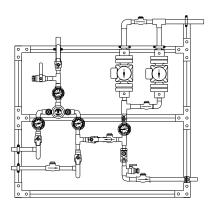
FM Megatron® with 3 legs, 3 ½" feet and 45 degree braces front and back for mounting to floor in center of room.



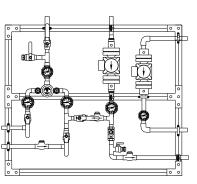
FS Megatron® with legs floor(shipped separate) support the unit without hangers.



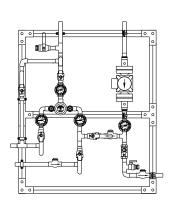
CAB Megatron® with cabinet around mixing valve



2 PUMPS R Redundant recirculation pump



2 PUMPS H High temperature loop recirculation pump



HBP High temperature by-pass flush with locking ball valve

OPTIONS *

PIPING OPTIONS *

RP 1 1" Return line size

LC	Less circulator
FM	I Floor mount

FS Free standing

CAB Cabinet around mixing valve

2 PUMP R Redundant recirculator pump

2 PUMP H High temperature loop recirculator pump

HBP High temperature by-pass flush

265-1 Timer, Analog, 24 hour

265-3 Timer, Digital, 7 day

HOA HOA switch

ARV Automatic return valve (replaces circuit setter)

OPTIONS (shown on next page) *

- AL Audio Visual Alarm
- **RDU** Remote Display Unit
- LMS-188-4P Monitoring System LMS-188-4P-BMS with BMS
- **DA** Digital Aquastat
- **DG** Digital Gauges
- User chosen pump (specify on next page)

* Any option chosen will alter pricing

© 2024 Leonard Valve Company Printed in USA



WEB: http://www.leonardvalve.com











OPTION AL: Leonard Single Probe Digital Temperature Alarm

- Single Point Temperature Probe Range: -148°F to 212°F Resolution: 1°F
- User adjustable high / low set points, initial alarm delay period, audible & visual alarms
- Remote alarm contacts (SPDT) with adjustable relay delay period
- AL option replaces analog outlet dial thermometer with a single digital display

OPTION RDU: Leonard Remote Display Unit

- Activation by Primary Alarm's (pictured above) remote alarm contacts
- Alarm Delay Module with yellow, red, green LED indicators
- Recommended maximum distance from controller to RDU is 500'

OPTION LMS-188-4P: Leonard 4 Point Digital Monitoring with Alarm

- Four (4) Temperature Probes Range: -148°F to 212°F Resolution: 1°F
- User adjustable high / low set points, initial alarm delay period, audible & visual alarms
- Remote alarm contacts (SPDT) with adjustable relay delay period
- 10/100 Ethernet Connection, Web Server Interface for Setup & Commissioning
- Unit can send an E-mail of alarms / temperatures for up to 8 contacts daily
- LMS-188-4P option replaces analog dial thermometers with a single digital display for all 4 temperatures, incoming hot, incoming cold, outlet and return

OPTION LMS-188-4P-BMS: Leonard 4 Point Digital Monitoring System with Alarm & Enhanced Protocol Communication Interface Module

Primary Alarm Box includes:

Same as above

ProtoNode Accessory Box includes:

- Interface Module to connect LMS-188-4P-BMS to Building Management System (-BMS) Network, Complete Protocol Package
- Supported protocols include BACnet MS/TP, BACnet IP, Modbus RTU, Modbus TCP/IP, SNMP, JC N2, available simply by selecting the proper DIP switches
- LMS-188-4P-BMS option replaces analog dial thermometers with a single digital display for all 4 temperatures, incoming hot, incoming cold, outlet and return

OPTION DA: Digital Aquastat

• Electronic digital aquastat with Nema 1 case and SPDT Relay Output

OPTION DG: Digital Gauges

• Replaces all analog gauges with digital gauges, inlet hot, inlet cold, outlet and return temperature

OPTION USER CHOSEN PUMP

Standard pump is TACO 0034E PLUS, if another manufacturer is preferred please specify, but note that ANY change from standard pump will result in a **PRICE INCREASE**



1360 Elmwood Avenue, Cranston, RI 02910 USA Phone: 401.461.1200 Fax: 401.941.5310

Email: info@leonardvalve.com

© 2024 Leonard Valve Company Printed in USA

Web Site: http://www.leonardvalve.com