

$$A = 28 \pm 4$$
"  $B = 28$ "  $\pm 4$ "  
 $C = 18$ "  $\pm 4$ "

NOTE: Options will change dimensions

### STANDARD CONTROL BOX



### NEW "ENHANCED FEATURE SET" CONTROL BOX SEE SELECTABLE OPTIONS PAGE 2





This product meets Low Lead requirements of wetted surface area containing less than 0.25% lead by weight

<u>!</u>

**WARNING:** This product can expose you to chemicals including lead, which is known to the State of California to cause cancer. For more information, go to <u>www.P65Warnings.Ca.gov</u>

Submittal Data Sheet S-PNV-125-LF-R1 January, 2023

# **PNV-125-LF-R1**

- Digital Mixing Valve with 1" inlet angled check stops, 1-1/4" Outlet and integral RTD Sensor, return piping assembly
- 1" NPT inlets, 1-1/4" NPT outlet (25mm X 32mm), 1" return
- 0.25 GPM\*\* (.95 L/min) minimum flow capacity
- Maximum operating pressure: 125 PSIG (860 KPA)
- Controls water temperature to  $\pm\,2^\circ F$  in accordance with ASSE 1017
- Controls water temperature to  $\pm \, 2^o F$  during times of low / no system demand
- Automatic Hot/Cold Water shutoff upon cold/ hot water inlet supply failure
- User programmable set point range between 65°F and 180°F
- UL Listed Control Box
- UL Listed 120V plug in power supply with 6' cord
- Simple/intuitive user commissioning and setup
- Factory assembled and tested

# This product meets Low Lead requirements of wetted surface area containing less than 0.25% lead by weight

**\*\*NOTE:** The valve will maintain temperature with 0.25 GPM flow from the domestic hot water loop when properly installed near the hot water source with a continuously operating recirculation pump.

#### **OPTIONS:**

**\_\_\_\_\_IOT** – Internet of Things, Modbus to Wi-Fi gateway that connects to the Cloud to allow online monitoring of outlet temperature and Modbus connectivity to BMS

- **BPS** Back-up Power Supply, uninterruptable power supply with up to 2 hours run time in case of primary power loss
  - **R125** Return line size of 1-1/4" in place of standard 1"

Valve is Pending ASSE 1017 Certified



(SP

Valve is Pending CSA Certified



Valve electronics are UL Certified

Product is non-cancellable and non-returnable from date of order with factory. Signed submittal required with purchase order.

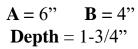


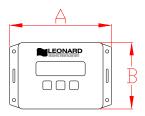
1360 Elmwood Avenue, Cranston, RI 02910 USA Phone: 401.461.1200 Fax: 401.941.5310 Email: info@leonardvalve.com Web Site: http://www.leonardvalve.com

# **PNV-CONTROLLER OPTIONS**

## Standard Controller 1.0 Version



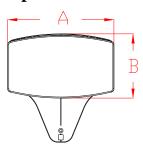




## Enhanced Controller 2.0, 2.5, 3.0 Versions



A = 8" B = 4-3/4" Depth = 1-1/4"



Leonard Valve Company reserves the right of product, or design modifications without notice or obligation.

© 2022 Leonard Valve Company Printed in USA

# STANDARD CONTROLLER:

**1.0** – See PAGE 1 for info

## **ENHANCED CONTROLLER OPTIONS:**

UL Listing Pending on 2.0, 2.5 and 3.0 controllers Note: Boxes not field upgradeable

- **2.0** Enhanced Proton Controller with Programable Disinfection Mode
- **Options:** 
  - **REL** 5 Relay Contacts that Switch during Alarm State
    - Helpful for Remote Alerts Within Building to Assist Maintenance and Service Personnel
    - 5 Unique States:
      - Loss of Power
      - Broken Temperature Probe
      - "Out of Range" Temperature (±10°F)
      - Motor Connectivity and Operation
      - Maintenance (Service Required) @ <90%Full travel
- **2.5** Enhanced Proton Controller including all of 2.0 as well as BACnet MS/TP Connection which provides ability to serve up all data to BMS system

#### **Options:**

- 3T Three Additional Temperature Sensors for Monitoring of Inlet Hot, Inlet Cold, and Return Temperatures
  REL – 5 Relay Contacts that Switch during Alarm State
  - (as shown above)

### **3.0** – Enhanced Proton Controller including all of 2.5 as

- well as all items below as standard,
  - WiFi Wifi enabled
  - 3T 3 Additional Temperature Sensors for Monitoring of Inlet Hot, Inlet Cold and Return Temperatures
  - REL 5 Relay Contacts that Switch during Alarm State

\*\*AVALIBLE  $\approx 2^{nd}$  Quarter 2023

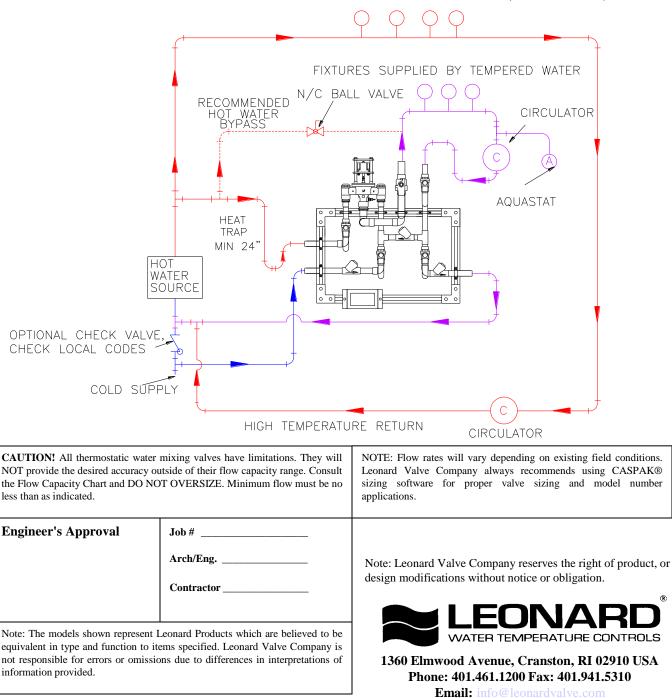


1360 Elmwood Avenue, Cranston, RI 02910 USA Phone: 401.461.1200 Fax: 401.941.5310 Email: info@leonardvalve.com Web Site: http://www.leonardvalve.com

MINIMUM FLOW (GPM)	PRESSURE DROP										
	5	10	15	20	25	30	35	40	45	50	PSI
(l/min)	.3	.7	.97	1.4	1.7	2.1	2.4	2.8	3.1	3.4	BAR
0.25**	40	56	66	77	86	95	104	109	114	120	GPM
(0.95)**	151	212	250	291	326	360	394	413	432	454	l/min

HIGH TEMPERATURE FIXTURES (IF APPLICABLE)

Web Site: http://www.leonardvalve.com



© 2021 Leonard Valve Company Printed in USA